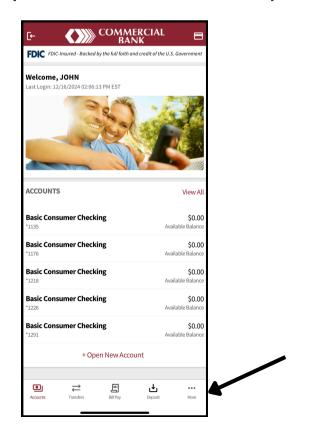
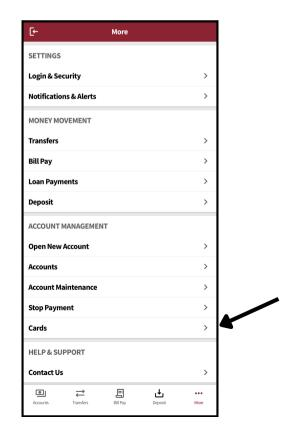
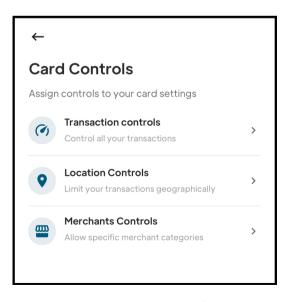
CARD CONTROLS

Control your Commercial Bank debit card settings. Enroll in Card Controls within Commercial Bank Mobile - MI app to manage how and where your card can be used.

- 1. Log into the Commercial Bank Mobile MI app.
- 2. Click on 'More' in the bottom right-hand corner.
- 3. Under 'Account Management' click on 'Cards'.
- 4. Explore Card Control options within 'Cards'.



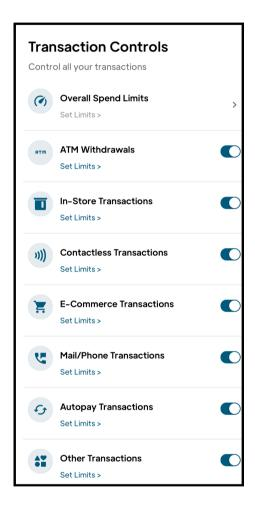






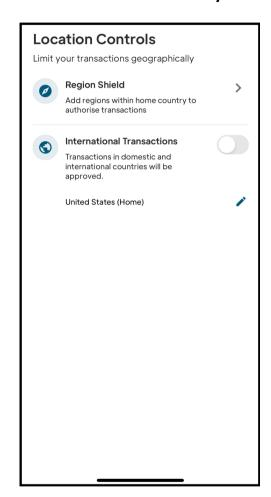
CARD CONTROLS

Within each section, customize your Card Controls.



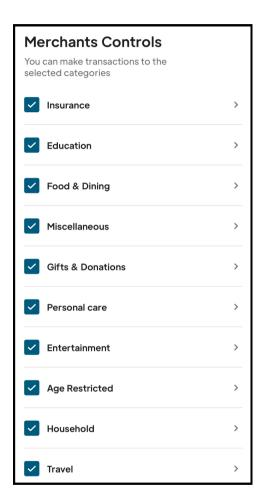
Transaction Types:

Allow specific transaction avenues: ATM, In-Store Transactions, Contactless Transaction, etc.



Location Controls:

Regions allow you to define 3 geographical areas in which transactions are permitted.



Merchants Controls:

Allow specific merchant categories to accept payment.

